ZANEEN®

CENTRIQ 60 TRACK

| A3T036 | ;- | - | - | - |
|------------------|-----------|-------|----------|---------|
| lease a constant | LED | Color | Finishes | Finishs |

| A3 1 U3 0 | - | | - | | |
|-------------|----------------|----------------------|-----------------------|------------------------|----------------------------|
| base number | LED Dimming | Color Temperature | Finishes (Diamond) | Finishes (Triangle) | Track Adapter Finish |

- 1.To build a product code in our configurator select the specify button on the base model # product page
- 2. To build a manual product code on this datasheet choose from the options listed below in blue font and add the suffix to the base model #

GENERAL

| Mounting Type: Track Mounting Location: Ceiling Subcategory: Spots PHYSICAL Shape: Cylinder Diameter (mm): 60 Diameter (in): 2 3/8 Length (mm): 235 Length (in): 9 1/4 Height (mm): 135 Height (in): 5 5/16 Light Distribution: Adjustable / Direct Weight (kg): 0.7 Weight (lbs): 1.54 Installation Requirement: Track or profile system Fixture Finish: SSR / BKV / CWI / CRY / HAB / UFT / ITA / RUA / FTG / MYG / LOD / PUS / FRO / FUP / KIA / POP / BLS / SPG / MEY / GOH / GUM / CHC / | |
|--|---|
| Subcategory: Spots PHYSICAL Shape: Cylinder Diameter (mm): 60 Diameter (in): 2 ³ / ₈ Length (mm): 235 Length (in): 9 ¹ / ₄ Height (mm): 135 Height (in): 5 ⁵ / ₁₅ Light Distribution: Adjustable / Direct Weight (kg): 0.7 Weight (lbs): 1.54 Installation Requirement: Track or profile system Fixture Finish: SSR / BKV / CWI / CRY / HAB / UFT / ITA / RUA / FTG / MYG / | Mounting Type: Track |
| PHYSICAL Shape: Cylinder Diameter (mm): 60 Diameter (in): 2 3/8 Length (mm): 235 Length (in): 9 3/4 Height (mm): 135 Height (in): 5 5/16 Light Distribution: Adjustable / Direct Weight (kg): 0.7 Weight (lbs): 1.54 Installation Requirement: Track or profile system Fixture Finish: SSR / BKV / CWI / CRY / HAB / UFT / ITA / RUA / FTG / MYG / | Mounting Location: Ceiling |
| Shape: Cylinder Diameter (mm): 60 Diameter (in): $2\frac{3}{8}$ Length (mm): 235 Length (in): $9\frac{1}{4}$ Height (mm): 135 Height (in): $5\frac{5}{16}$ Light Distribution: Adjustable / Direct Weight (kg): 0.7 Weight (lbs): 1.54 Installation Requirement: Track or profile system Fixture Finish: SSR / BKV / CWI / CRY / HAB / UFT / ITA / RUA / FTG / MYG / | Subcategory: Spots |
| Diameter (mm): 60 Diameter (in): 2 $\frac{3}{8}$ Length (mm): 235 Length (in): 9 $\frac{1}{4}$ Height (mm): 135 Height (in): 5 $\frac{5}{16}$ Light Distribution: Adjustable / Direct Weight (kg): 0.7 Weight (lbs): 1.54 Installation Requirement: Track or profile system Fixture Finish: SSR / BKV / CWI / CRY / HAB / UFT / ITA / RUA / FTG / MYG / | PHYSICAL |
| Diameter (in): 2 $\frac{7}{8}$ Length (mm): 235 Length (in): 9 $\frac{1}{4}$ Height (mm): 135 Height (in): 5 $\frac{5}{16}$ Light Distribution: Adjustable / Direct Weight (kg): 0.7 Weight (lbs): 1.54 Installation Requirement: Track or profile system Fixture Finish: SSR / BKV / CWI / CRY / HAB / UFT / ITA / RUA / FTG / MYG / | Shape: Cylinder |
| Length (mm): 235 Length (in): 9 ½ Height (mm): 135 Height (in): 5 ½ Light Distribution: Adjustable / Direct Weight (kg): 0.7 Weight (lbs): 1.54 Installation Requirement: Track or profile system Fixture Finish: SSR / BKV / CWI / CRY / HAB / UFT / ITA / RUA / FTG / MYG / | Diameter (mm): 60 |
| Length (in): 9 \(^1/_4\) Height (mn): 135 Height (in): 5 \(^5/_{16}\) Light Distribution: Adjustable / Direct Weight (kg): 0.7 Weight (lbs): 1.54 Installation Requirement: Track or profile system Fixture Finish: SSR / BKV / CWI / CRY / HAB / UFT / ITA / RUA / FTG / MYG / | Diameter (in): 2 3/8 |
| Height (mm): 135 Height (in): 5 ${}^{5}/_{16}$ Light Distribution: Adjustable / Direct Weight (kg): 0.7 Weight (lbs): 1.54 Installation Requirement: Track or profile system Fixture Finish: SSR / BKV / CWI / CRY / HAB / UFT / ITA / RUA / FTG / MYG / | Length (mm): 235 |
| Height (in): 5 ${}^5\!/_{16}$ Light Distribution: Adjustable / Direct Weight (kg): 0.7 Weight (lbs): 1.54 Installation Requirement: Track or profile system Fixture Finish: SSR / BKV / CWI / CRY / HAB / UFT / ITA / RUA / FTG / MYG / | Length (in): 9 1/4 |
| Light Distribution: Adjustable / Direct Weight (kg): 0.7 Weight (lbs): 1.54 Installation Requirement: Track or profile system Fixture Finish: SSR / BKV / CWI / CRY / HAB / UFT / ITA / RUA / FTG / MYG / | Height (mm): 135 |
| Weight (kg): 0.7 Weight (lbs): 1.54 Installation Requirement: Track or profile system Fixture Finish: SSR / BKV / CWI / CRY / HAB / UFT / ITA / RUA / FTG / MYG / | Height (in): $5\frac{5}{16}$ |
| Weight (lbs): 1.54 Installation Requirement: Track or profile system Fixture Finish: SSR / BKV / CWI / CRY / HAB / UFT / ITA / RUA / FTG / MYG / | Light Distribution: Adjustable / Direct |
| Installation Requirement: Track or profile system Fixture Finish: SSR / BKV / CWI / CRY / HAB / UFT / ITA / RUA / FTG / MYG / | Weight (kg): 0.7 |
| Fixture Finish: SSR / BKV / CWI / CRY / HAB / UFT / ITA / RUA / FTG / MYG / | Weight (lbs): 1.54 |
| | Installation Requirement: Track or profile system |
| | |

| Fixture Material: Aluminum Die Cast | |
|---------------------------------------|--|
| ELECTRICAL | |
| Lamp Type: LED (Zhaga Standard) | |
| Input Wattage (W): 12 / 15 | |
| Total Output Wattage (W): 10.8 / 13.5 | |

Dimming: Tri-Mode (Non-Dimming and Phase Dimming (120Vac only)

| and 0-10V Dimming) |
|---|
| Driver Included: Yes |
| Driver Location: Integrated |
| Driver Type: Constant Current - Universal |
| Driver Class: Class 2 |
| Input Voltage (V): 120 - 277 |
| Constant Current (MA): 350 |

LED

COM / ABZ / JAG / OBR / MOS / ROR

| Number of LEDs: 1 | |
|---|--|
| Color Temperature (°K): 2700 / 3000 / 3500 / 4000 | |
| Max. Delivered Lumen (lm): 520 / 580 / 627 / 640 | |
| Nominal Lumen (lm): 960 / 1070 / 1156 / 1180 | |
| CRI: >90 CRI | |
| Lamp Life (hrs): 50000 | |
| Upon Request: Special Color Temperature Special Led | |
| | |

OPTICAL

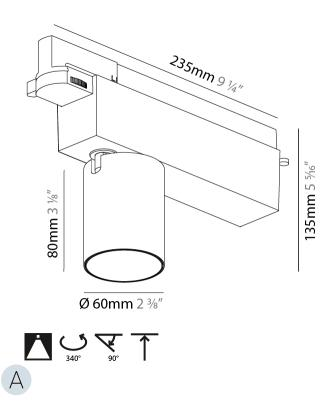
| Beam Angle: 8 |
|--|
| Adjustability: Rotational 340°; Tilt 90° |
| Upon Request: Special Beam Angles |
| |

RATINGS AND CERTIFICATIONS

Certified By: Certified for North American Standards IP rating: IP20

| PROJECT | |
|-----------|--|
| ТҮРЕ | |
| SPECIFIER | |
| QUANTITY | |
| DATE | |



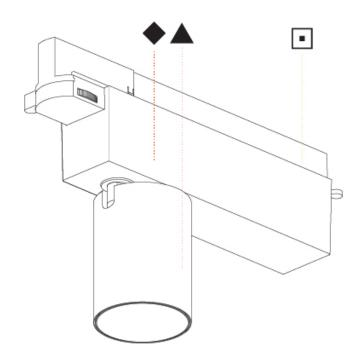




CENTRIQ 60 TRACK

A3T036-

| PROJECT | |
|-----------|---|
| ТҮРЕ | _ |
| SPECIFIER | _ |
| QUANTITY | _ |
| DATE | _ |





ZANEEN.

CENTRIQ 75 TRACK

| A3T116 | | | - | - | - |
|-------------|----------------|-----------------------|------------------------|----------------------------|----------------------|
| base number | LED Dimming | Finishes (Diamond) | Finishes (Triangle) | Track Adapter Finish | Reflector Options |

1.To build a product code in our configurator select the specify button on the base model # product page

2. To build a manual product code on this datasheet choose from the options listed below in blue font and add the suffix to the base model #

GENERAL

| |
|----------------------------|
| Series: Centriq |
| Subseries: Centriq 75 |
| Brand: Prolicht |
| Division: Architectural |
| Mounting Type: Track |
| Mounting Location: Ceiling |
| Subcategory: Spots |
| PHYSICAL |
| Shape: Cylinder |
| Diameter (mm): 75 |
| |

Length (mm): 235 Length (in): 9 ½ Height (mm): 125

Diameter (in): 2 15/16

Height (in): 4 ¹⁵/₁₆ Light Distribution: Adjustable / Direct

Weight (kg): 1.099 Weight (lbs): 2 7/16

Fixture Finish: SSR / BKV / CWI / CRY / HAB / UFT / ITA / RUA / FTG / MYG / LOD / PUS / FRO / FUP / KIA / POP / BLS / SPG / MEY / GOH / GUM / CHC / COM / ABZ / JAG / OBR / MOS / ROR

Fixture Material: Aluminum

ELECTRICAL

Lamp Type: LED (Zhaga Standard)

Input Wattage (W): 12 / 15

Total Output Wattage (W): 10.8 / 13.5

Dimming: Tri-Mode (Non-Dimming and Phase Dimming (120Vac only) and 0-10V Dimming)

Driver Included: Yes

Driver Location: Integrated

Driver Type: Constant Current - Universal

Driver Class: Class 2

Input Voltage (V): 120 - 277

Constant Current (MA): 350

LED

Number of LEDs: 1

Color Temperature (°K): 2700 / 3000 / 3500 / 4000

Max. Delivered Lumen (lm): 870 / 970 / 1039 / 1060

Nominal Lumen (lm): 960 / 1070 / 1156 / 1180

CRI: >90 CRI

Lamp Life (hrs): 50000

Upon Request: Special Color Temperature Special Led

OPTICAL

Beam Angle: 10

Adjustability: Rotational 340°; Tilt 90°

Upon Request: Special Beam Angles

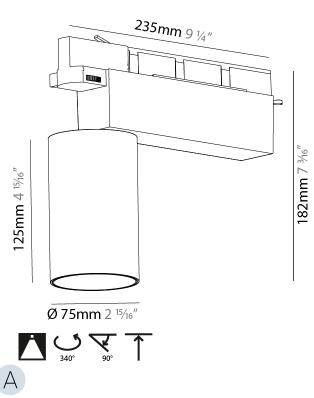
RATINGS AND CERTIFICATIONS

Certified By: Certified for North American Standards

IP rating: IP20





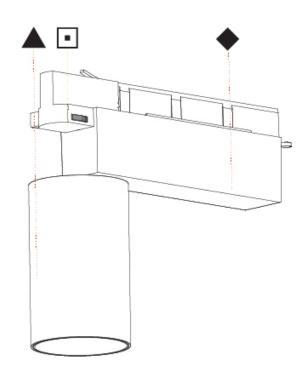




CENTRIQ 75 TRACK

A3T116-

| PROJECT |
|-----------|
| TYPE |
| SPECIFIER |
| QUANTITY |
| DATE |







CENTRIQ

COLOR FINISH CHART

| PROJECT | | | |
|-----------|---|--|--|
| TYPE | | | |
| SPECIFIER | | | |
| QUANTITY | | | |
| DATE | - | | |

Fixture Finish



Digital: Not all screens are calibrated the same, and therefore, colors will appear differently between screens. **Physical:** When texture is involved, there will be variations in color, character and tone within a product series and between product families.

Gun Metal: No Gun Metal finish is alike. It combines a mixture of transparent and black color particles which ensures a highly individual effect and no luminaire being identical. **Champagne Cream, Copper Mine, Ancient Bronze + Jazz Gold:** These finishes have slight fading from specific powder coating production. Each luminaire will slightly vary.





CENTRIQ

LEGEND

| T T | Var tr | | a N.S. | | special LED (upon request) PGP_PGPW_tunable |
|---------------|--|----------|--|----------------|--|
| <u></u> | floor-mounted | Á | pivotable | ⊛ | special LED (upon request) RGB, RGBW, tunable, gold+, meat+, art+, fashion+ |
| 7 | wall and ceiling: recessed and surface mounted | S | rotating | 0 | warm dim / natural dimming LED |
| \uparrow | ceiling-mounted and wall-mounted | Œ | illuminate tilted | 0 | rechargeable battery powered |
| \rightarrow | wall-mounted | I | color of suspension cable | THESE | fixture with natural vivid LED (upon request) |
| Y | omni-directional light distribution | ← | length of suspension cable | CRI | color rendering index |
| | direct light distribution | | reflector degree selection | (K) | color temperature |
| | direct/indirect light distribution | s s | super spot | LM | lumen (luminous flux) |
| Y | indirect light distribution | * | lens | ₩) | efficacy (lumens per watt) |
| | asymmetric light distribution | 8 | lens pack | UGR | Unified Glare Rating (UGR) range from 5-40 |
| | aura light distribution | 0 | shine ring | * | marine grade (AISI 316 stainless steel) |
| R | round wall or ceiling cut-out | 0 | integrated shine ring with diffuser | 3 | walk on |
| Z) | square wall or ceiling cut-out | Ġ | free individual colors 01-29 | ② | drive on |
| 4 | the supplied jig specifies the cutout dimensions | C | individual colors: 00 (free of charge), 01-25 (extra charge) | DSC | Dark Sky Compliance |
| □ +,+ | minimum distance (meters) lamp - object | ♦ | luminaire part to be colored (F1) | Ġ | Americans with Disabilities Act (less than 4" off the wall located between 27"-84" from floor) |
| $\hat{\perp}$ | recessed depth | lack | luminaire part to be colored (F2) | | lamp protected against explosion |
| 1 | ceiling thickness in mm | • | luminaire part to be colored (F3) | | blown glass using traditional methods by master glass blower |
| 1 | ceiling thickness selection | | luminaire part to be colored (F4) | () | acoustic material |
| | dimmable DP (phase), DV (0-10V), DD (dali), DS (step-dim) | • | luminaire part to be colored (F5) | | protection class I, protection insulation |
| <u>جه</u> | included or excluded LED driver/transformer/ control gear | • | color of 3-circuit adaptor | | protection class II, protection insulation |
| 8 | separately switchable | \odot | indirect diffuser | . (II) | ETL Certified to UL and CSA Standards |
| 9 | sensor | O | direct diffuser | ։ (Մ) «s | UL Certified to UL and CSA Standards |
| | remote control | \oplus | ball-proof (upon request) | (1) | CSA Certified to UL and CSA Standards |
| 9 | available upon request | 0 | accessory | (Z) | Certified for North American Standards |

IP RATING

| IP20 | protected against ingress of solid bodies greater than 12.5mm (finger) |
|------|---|
| IP33 | protected against ingress of solid bodies greater than 2.5mm protected against sprays of water up to 60 degrees from the vertical (rain) |
| IP40 | protected against ingress of solid bodies greater than 1mm (wire) no protection against the ingress of moisture |
| IP43 | protected against ingress of solid bodies greater than 1mm (wire) protected against sprays of water up to 60 degrees from the vertical (rain) |
| IP44 | protected against ingress of solid bodies greater than 1mm (wire) protected against water splashed from all directions |
| IP54 | protected against limited ingress of dust (wet rooms/covered outdoor areas) protected against water splashed from all directions |
| IP65 | protected against ingress of dust protected against jets of water |
| IP66 | protected against ingress of dust protected against powerful jets of water or heavy seas |
| IP67 | protected against ingress of dust protected against immersion of water between 15cm - 1m for 30 minutes |
| IP68 | protected against ingress of dust protected against immersion of water under pressure for long periods |

IK RATING

above the surface)

| IK02 | above the surface) |
|------|---|
| IK03 | protected against 0.35 joules impact (equivalent to 0.25kg mass dropped from 140mm above the surface) |
| IK04 | protected against 0.5 joules impact (equivalent to 0.25kg mass dropped from 200mm above the surface) |
| IK05 | protected against 0.7 joules impact (equivalent to 0.25kg mass dropped from 280mm above the surface) |
| IKO6 | protected against 1 joules impact (equivalent to 0.25kg mass dropped from 400mm above the surface) |
| IK07 | protected against 2 joules impact (equivalent to 0.5kg mass dropped from 400mm above the surface) $$ |
| IK08 | protected against 5 joules impact (equivalent to 1.7kg mass dropped from 300mm above the surface) |
| IK09 | protected against 10 joules impact (equivalent to 5.0kg mass dropped from 200mm above the surface) |

protected against 20 joules impact (equivalent to 5.0kg mass dropped from 400mm above the surface)

protected against 0.14 joules impact (equivalent to 0.25kg mass dropped from 56mm

protected against 0.2 joules impact (equivalent to 0.25kg mass dropped from 80mm